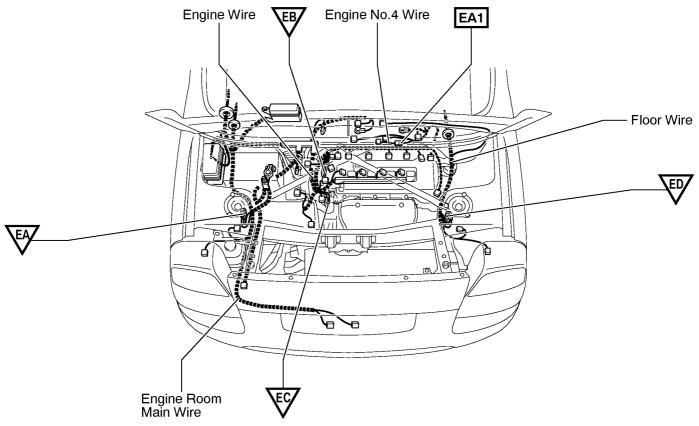
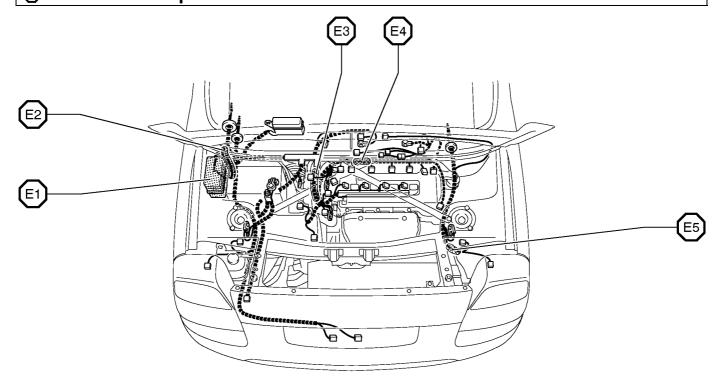
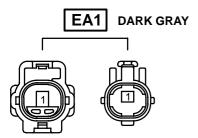
☐ : Location of Connector Joining Wire Harness and Wire Harness



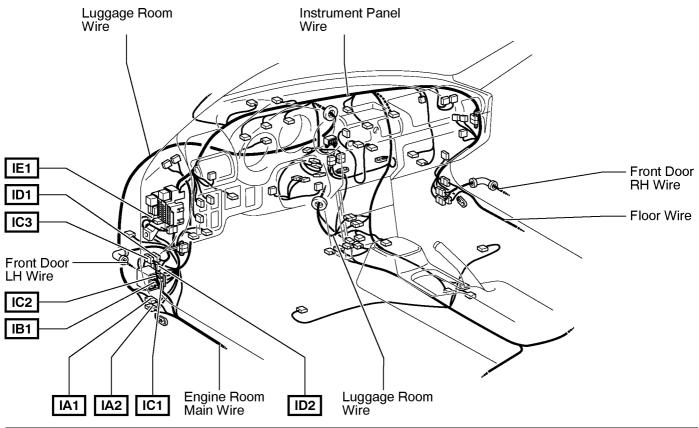
# : Location of Splice Points



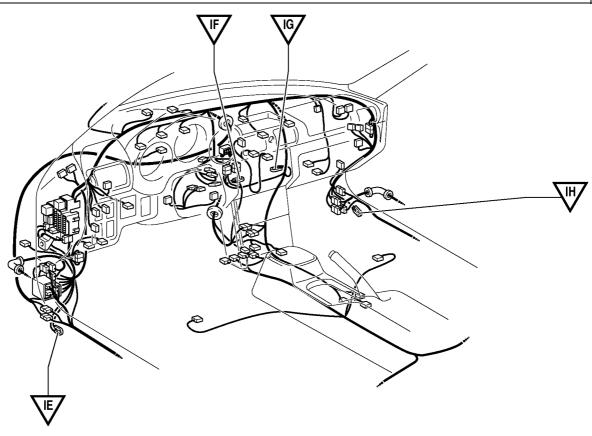


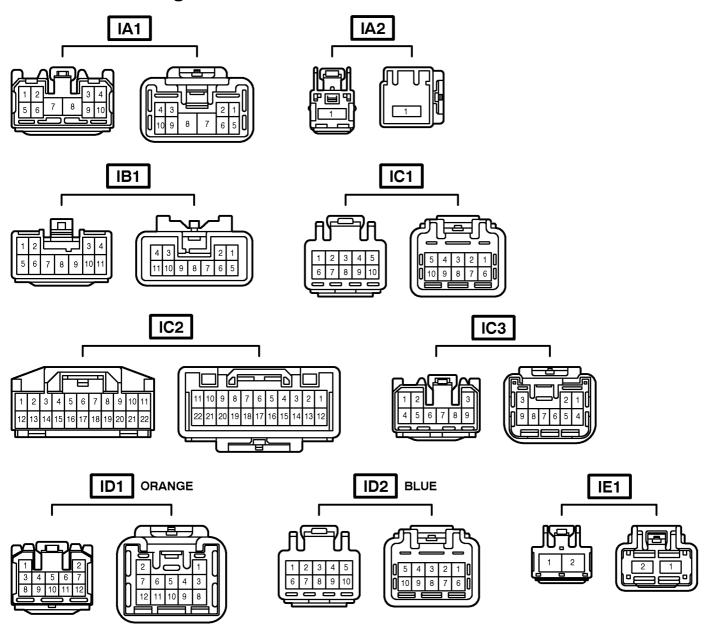
Code	Joining Wire Harness and Wire Harness (Connector Location)
EA1	Engine No.4 Wire and Engine Wire (Near the Generator)

## ☐ : Location of Connector Joining Wire Harness and Wire Harness



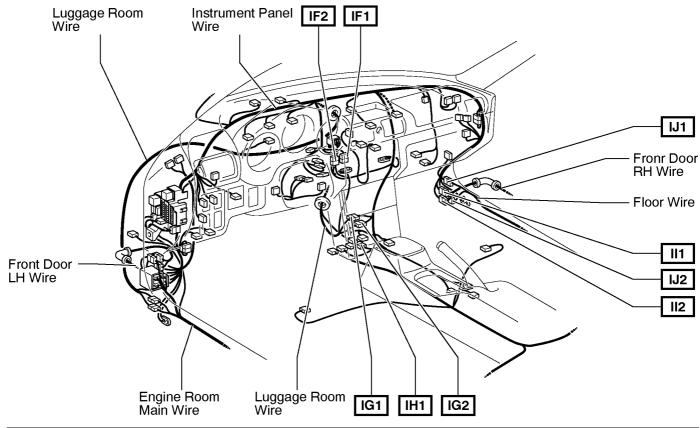
### : Location of Ground Points



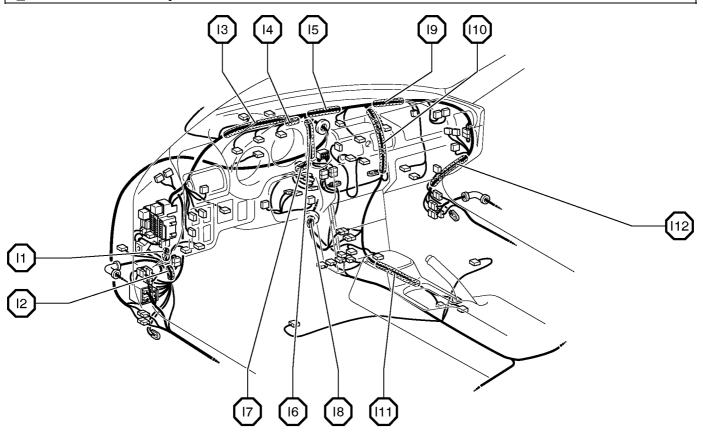


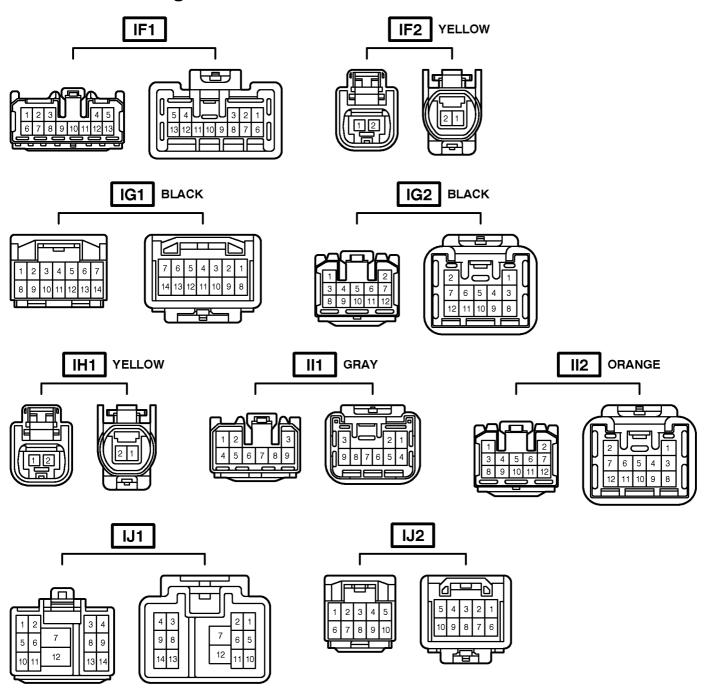
Code	Joining Wire Harness and Wire Harness (Connector Location)
IA1	Engine Room Main Wire and Luggage Room Wire (Left Kick Panel)
IA2	
IB1	Luggage Room Wire and Instrument Panel Wire (Left Kick Panel)
IC1	Engine Room Main Wire and Instrument Panel Wire (Left Kick Panel)
IC2	
IC3	
ID1	Front Door LH Wire and Instrument Panel Wire (Left Kick Panel)
ID2	
IE1	Engine Room Main Wire and Instrument Panel Wire (Left Side of Instrument Panel)

## □ : Location of Connector Joining Wire Harness and Wire Harness



### : Location of Splice Points

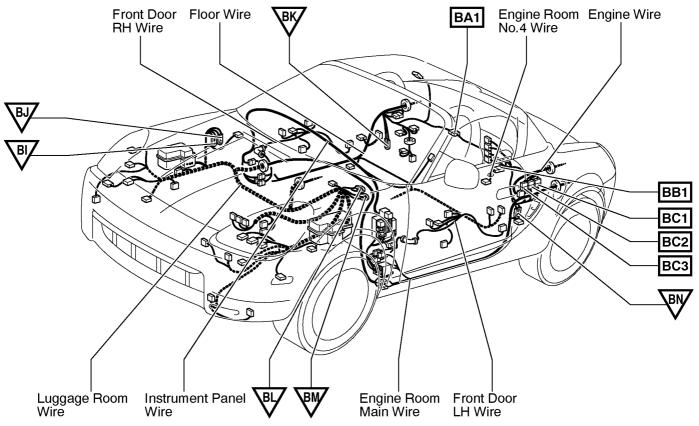




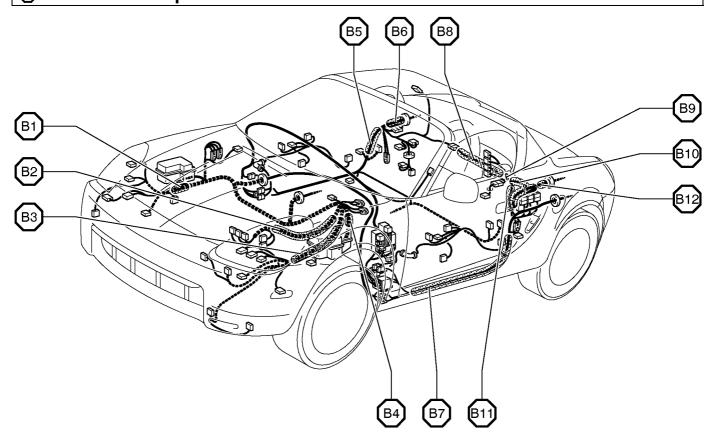
Code	Joining Wire Harness and Wire Harness (Connector Location)
IF1	Luggage Room Wire and Instrument Panel Wire (Instrument Panel Brace LH)
IF2	
IG1	Luggage Room Wire and Instrument Panel Wire (Under the Instrument Panel Center)
IG2	
IH1	Instrument Panel Wire and Luggage Room Wire (Under the Instrument Panel Center)
II1	Front Door RH Wire and Instrument Panel Wire (Right Kick Panel)
II2	
IJ1	Floor Wire and Instrument Panel Wire (Right Kick Panel)
IJ2	

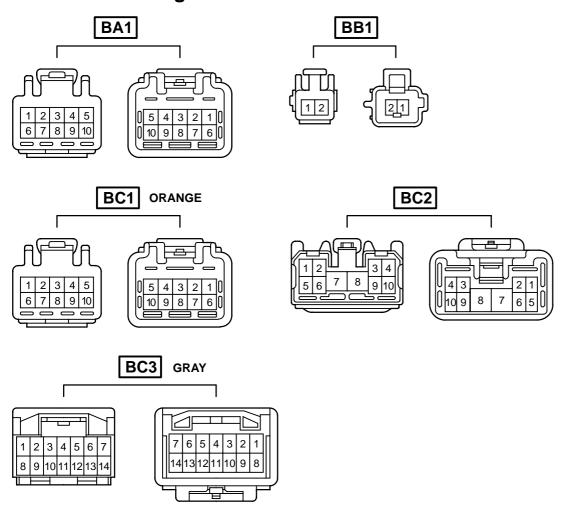
### ☐ : Location of Connector Joining Wire Harness and Wire Harness

### $\overline{\bigvee}$ : Location of Ground Points



## : Location of Splice Points





Code	Joining Wire Harness and Wire Harness (Connector Location)
BA1	Engine Room Main Wire and Floor Wire (Right Side of Room Partition Panel)
BB1	Engine Room No.4 Wire and Engine Room Main Wire (Left Side of Room Partition Panel)
BC1	
BC2	Engine Wire and Engine Room Main Wire (Quarter Panel LH)
BC3	